

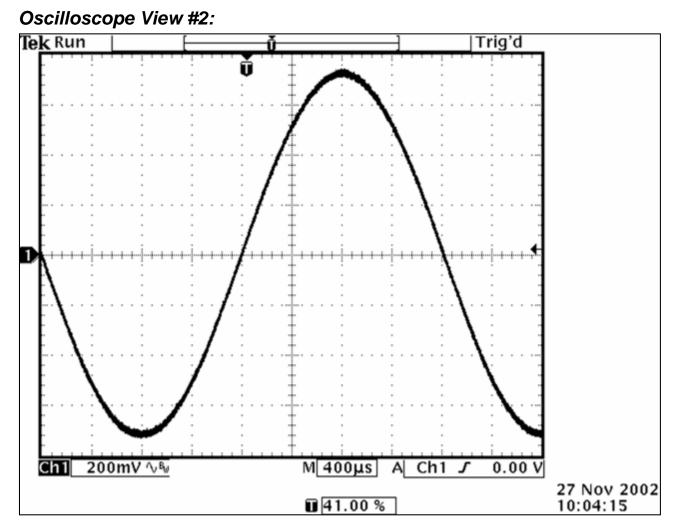
Always include UNITS.

Vertical scale is \_\_\_\_\_ per division.

Waveform peak-to-peak is: \_\_\_\_\_\_.

Waveform period is: \_\_\_\_\_\_.

Waveform frequency is: \_\_\_\_\_\_.



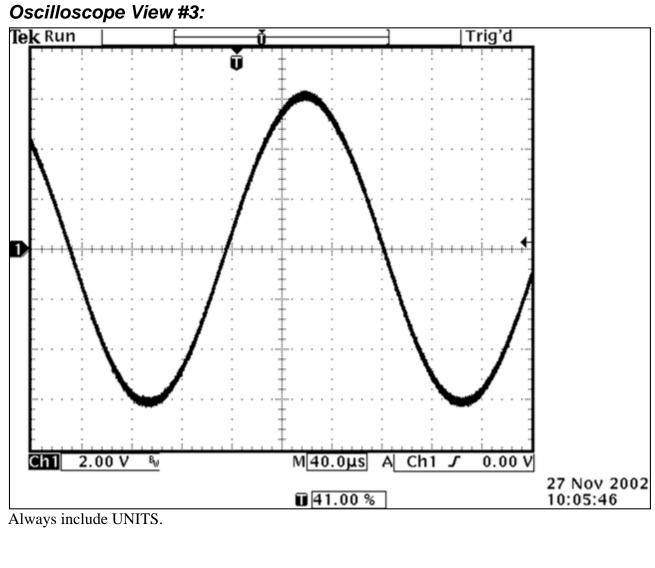
Always include UNITS.

Vertical scale is \_\_\_\_\_ per division.

Waveform peak-to-peak is: \_\_\_\_\_\_.

Waveform period is: \_\_\_\_\_\_.

Waveform frequency is: \_\_\_\_\_.

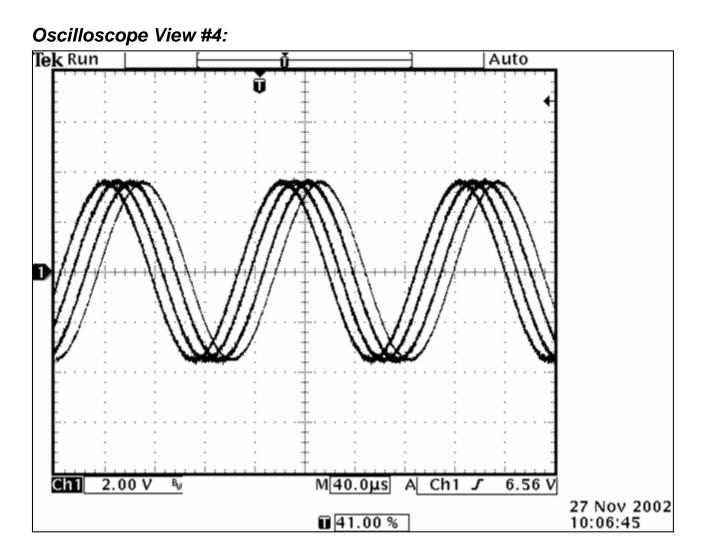


Vertical scale is \_\_\_\_\_ per division.

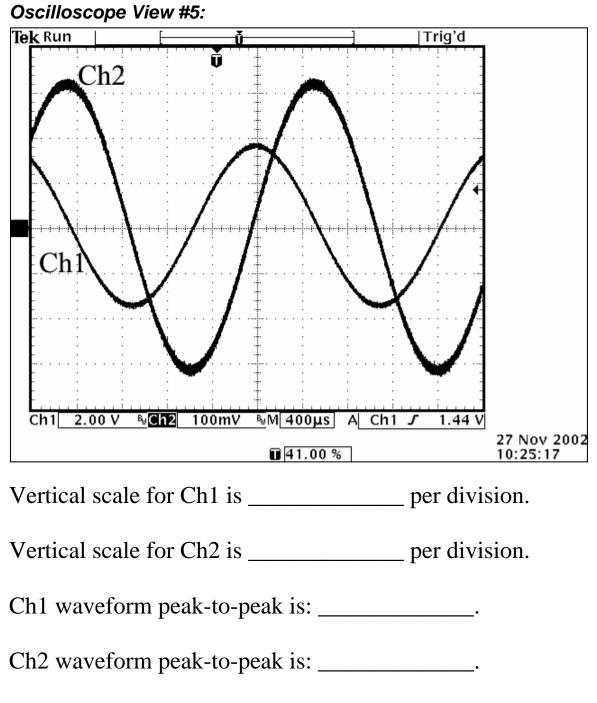
Waveform peak-to-peak is: \_\_\_\_\_\_.

Waveform period is: \_\_\_\_\_.

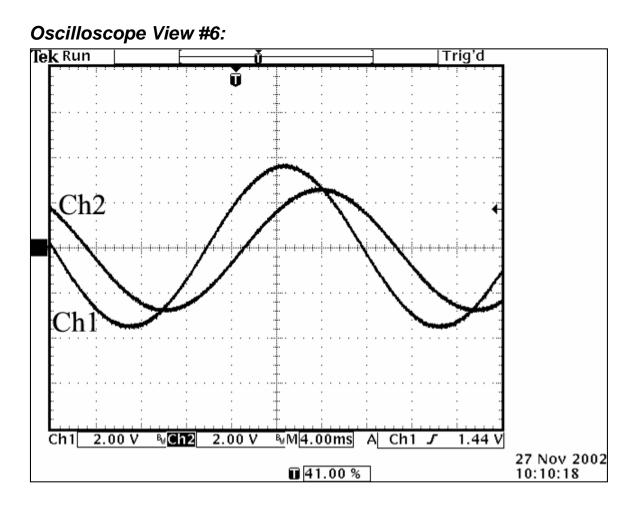
Waveform frequency is: \_\_\_\_\_\_.



The waveform is sliding sideways across the screen and does not stay in one place. Look at the oscilloscope settings and identify what is causing the rolling display.



Ch1 leads Ch2 by this amount of time: \_\_\_\_\_.



Vertical scale for Ch1 is \_\_\_\_\_ per division.

Vertical scale for Ch2 is \_\_\_\_\_ per division.

Ch1 waveform peak-to-peak is: \_\_\_\_\_\_.

Ch2 waveform peak-to-peak is: \_\_\_\_\_.

Ch1 leads Ch2 by this amount of time: \_\_\_\_\_.